FEBRUARY 2, 2023 COMMUNITY MEETING COUNTY ROAD DAMAGE & REPAIRS

DAVE REID, OR3 DIRECTOR MATT MACHADO, DEPUTY CAO/CDI DIRECTOR STEVE WIESNER, ASSISTANT DIRECTOR CDI







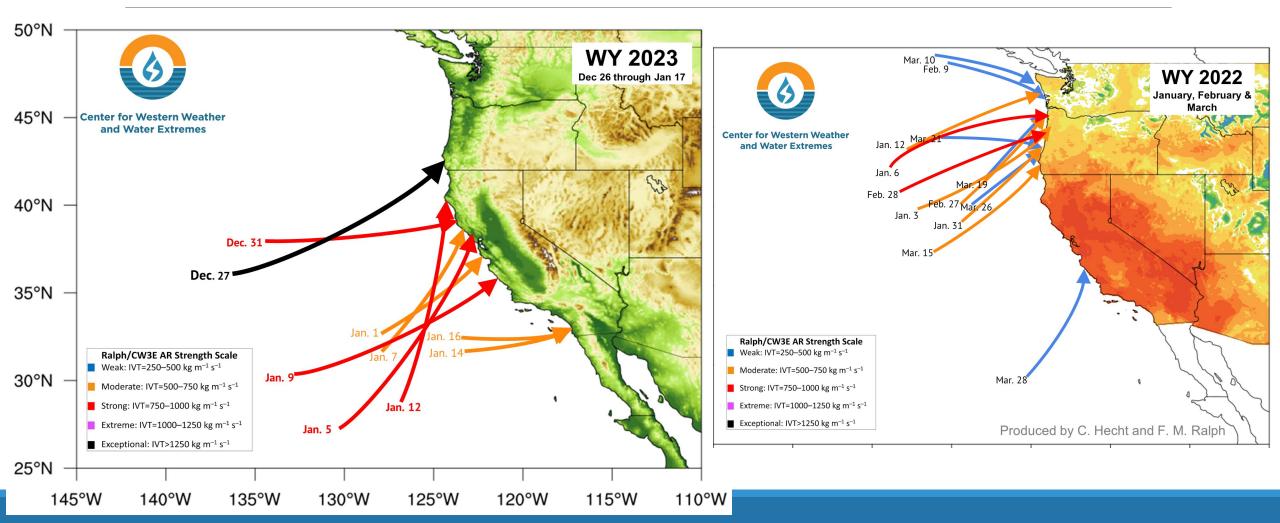


Agenda

- Brief Storm Impact Overview
- Summary of Public Road damage
- Priority Grouping of County Road Repair
- Process / timing for repairs
- Current efforts
  - interim & permanent emergency fixes
- Caltrans Update
- FEMA & CalOES Resources
- Private Road damage FEMA / SBA opportunities. (We recommend pursuing both)
  - Private road damage providing the only access to a home or homes may be eligible for disaster assistance through FEMA and/or the SBA.
  - County Service Areas Strategies for the Future
- County Website Resources
- Questions



### **Review Storm Events**









### **Review Storm Events**

MULTIPLE ATMOSPHERIC RIVER EVENTS

**December 30-31, 2022** – Flooding in San Lorenzo River, Soquel Creek, Aptos Creek, Corralitos & Salsipuedes Creek, Landslides, road failures

Emergency Proclamation - 1/3/2023

January 4-5, 2023 – Not as significant Rain as forecasted, Extreme winds, slope failures, Coastal Damage (Alignment of High Tide, Storm Surge, and Extreme Ocean Swells)

Emergency Proclamation – 1/6/2023

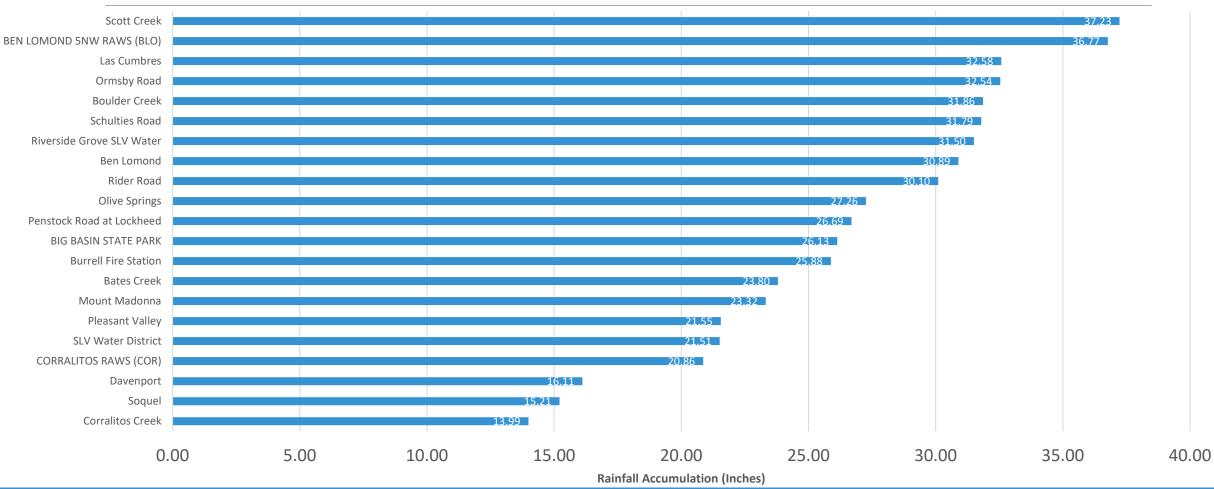
January 8-9, 2023 – Significant Flooding in San Lorenzo River, Soquel Creek, Aptos Creek, Corralitos & Salsipuedes Creek, Flood Risk of Pajaro River (Levee Repair and Reinforcement Actions), Landslides, road failures

January 13-14, 2023 - Flooding in San Lorenzo River, Aptos Creek, Corralitos & Salsipuedes Creek, Flood Risk of Pajaro River, Landslides, road failures





#### Rainfall Totals 12/26/22 thru 1/17/23

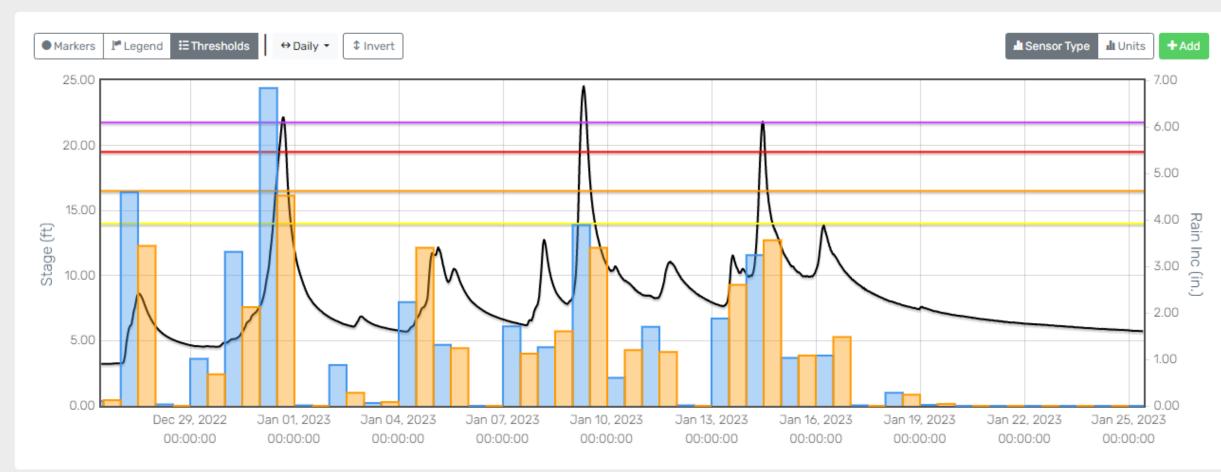


#### **OR3** San Lorenzo River @ Big Trees

📾 26 December, 2022 - 25 January, 2023

# SAN LORENZO R A BIG TREES CA (11160500) -\*\* Stage (14697\_00065) Major Flood Stage: 21.76 ft Moderate Flood Stage: 19.50 ft Flood Stage: 16.50 ft Action Stage: 14.00 ft BEN LOMOND 5NW RAWS (BLO) (CA22C55E) -\*\* Rain Increment (PC-INC

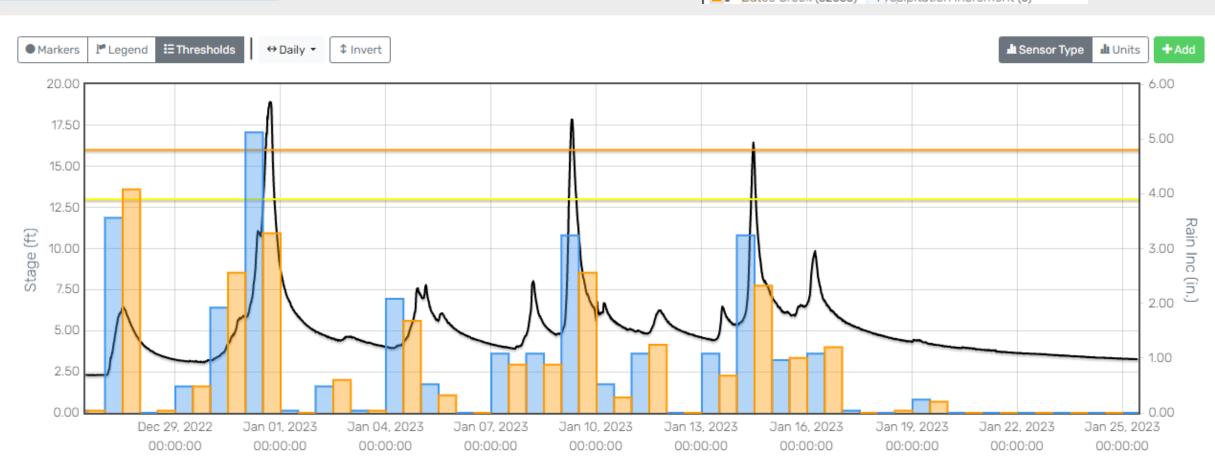
Las Cumbres (32059) \*\* Precipitation increment (0)



### **%OR3** Soquel Creek @ Soquel

🟙 26 December, 2022 - 25 January, 2023

COMMENT & IA SOQUEL C A SOQUEL CA (11160000) \*\* Stage (14691\_00065) Flood Stage: 16.00 ft Action Stage: 13.00 ft E Vive Springs (32057) 🏧 Precipitation increment (0) Bates Creek (32055) \*\* Precipitation increment (0)



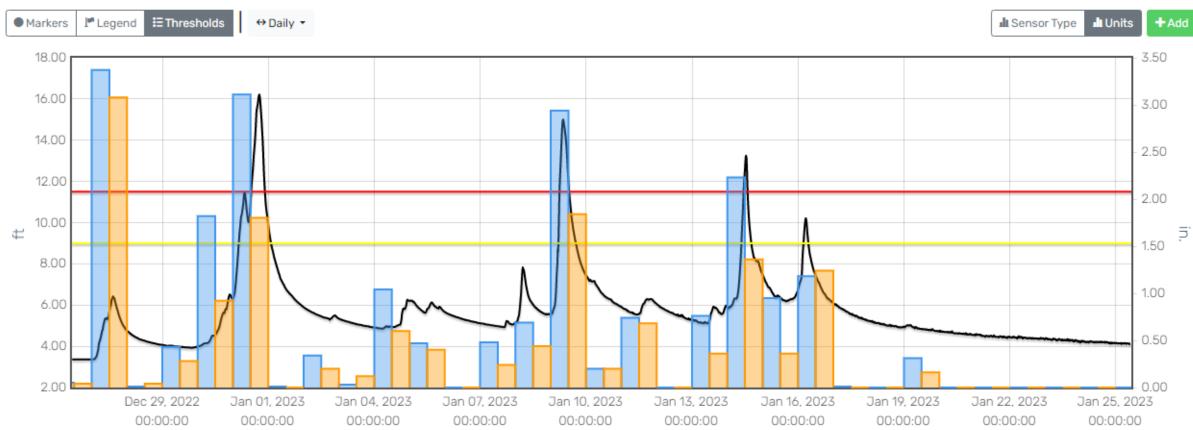
CTUR

VOF SANTP

#### **OR3** Corralitos Creek @ Freedom

📾 26 December, 2022 - 25 January, 2023

CORRALITOS C A FREEDOM CA (11159200) \*\* Stage (14687\_00065) Moderate Flood Stage: 11.50 ft Action Stage: 9.00 ft CORRALITOS RAWS (COR) (CA22D628) \*\* Rain Increment (PC-INC)



CTUR

#### **©R3** Road Operations Response Data



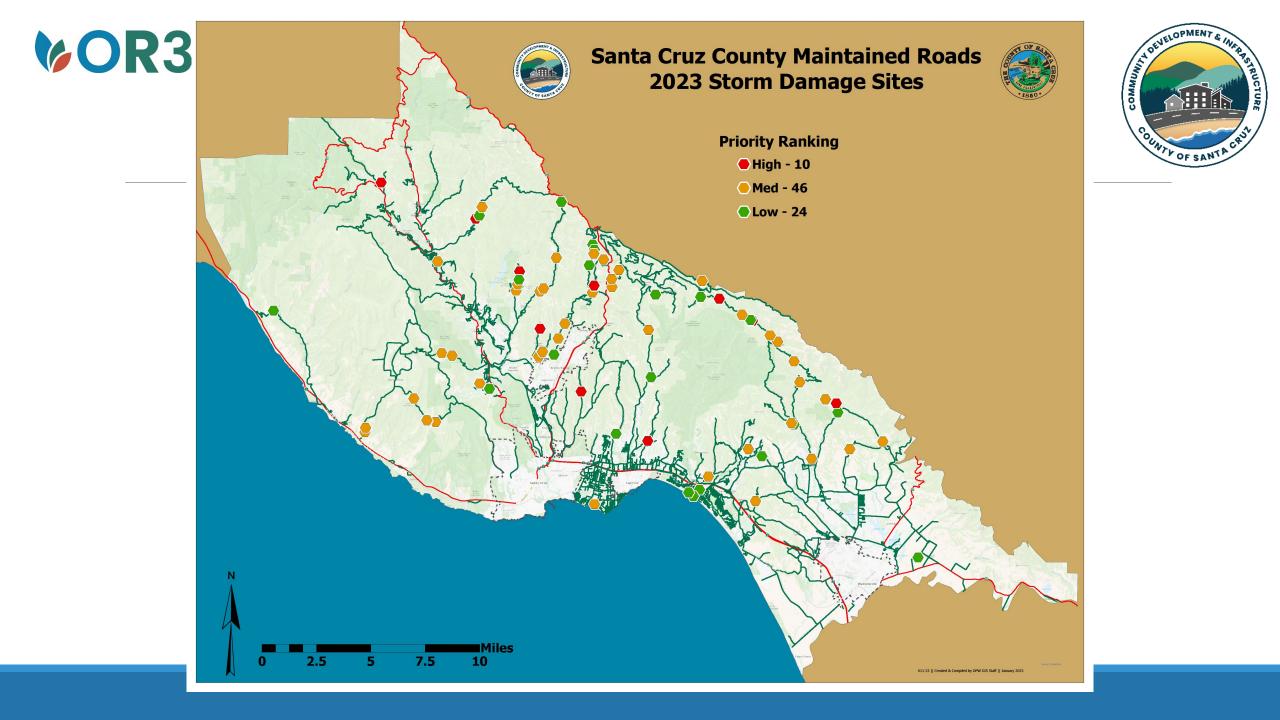
CAT A Debris Removal - Yards			CAD - 911 Dispatch Incidents	Overtime Hours Worked	Service Requests	Sand & Bag Deliveries
Tree & Vegetation Removal Community Tree Service Lewis Tree Service	2012.4 428		<b>816</b> Dispatched calls responded to.	<b>2,541</b> Hours of overtime worked in this period 4,343.30 Regular hours worked	<b>316</b> Service requests created during this period. All but 66 completed.	Approximately <b>30,000</b> sand bags distributed to the community
Slide Debris Removal	2440.4	Yards	)	These numbers are all related to CAT A and CAT B projects.		Approximately <b>600</b> tons of sand distributed to the community
Conley Engineering	230		Average of 39 calls/day	Average of 121 OT hrs/day rom December 31st - January 20th da	Average of 15 requests/day	
Cal West Jeff Hill & Sons Graniterock Watsonville Grading & Excavation Granite Construction	1250 1255 1032 3625 150 2660		O Days, Road crew members were completely off. Some measure of representation everyday in the field.		Approximately <b>156</b> Roads Closed and Opened	80 Permanently Damaged Sites
Durden Construction County Crews (Rough #)	716.5 2007.9					

12,986.80 Total Yards Removed From Roads and Drainage Channels

Yards

10546.4

Totals




### **Emergency Road Contracts**

#	Project Name	Amount	Contractor Name
1	CAT A - Debris removal - Lewis Tree Service	150,000	Lewis Tree
2	CAT A - Debris removal - Community Tree Service	225,000	Community Tree
3	CAT A - Debris removal -Conley Engineering	30,000	Conley Engineering
4	CAT A - Debris removal - Cal West Construction	100,000	Cal West Construction
5	CAT A - Debris removal - Jeff Hill & Sons	50,000	Jeff Hill & Sons
6	CAT A - Debris removal - Graniterock	200,000	Graniterock
7	CAT A - Debris removal - WG&E	70,000	Watsonville Grading & Excavation
8	CAT A - Debris removal - Granite Construction	100,000	Granite Construction
9	Redwood Lodge Rd Bridge Removal	110,000	Granite Construction
10	Redwood Rd PM 0.40	250,000	Calwest
11	JJ Albanese - Glenwood Drive PM 2.91	15,000	JJ Albanese
12	Road Stabilization Oak Drive Felton	175,000	Monteith Construction
13	Conley Engineering - China Grade Rd PM 0.62 Emergency Flat Car Bridge	275,000	Conley Engineering
14	Conley Engineering - Granite Creek Rd PM 1.26	55,000	Conley Engineering
15	CAT A Durden Construction - Debris Removal	80,000	Durden Construction


#	Project Name	Amount	Contractor Name
16	Conley Engineering - Lompico Rd at 12488	65,000	Conley Engineering
17	Granite Construction - Buzzard Lagoon Rd Roadbed Emergency	62,000	Granite Construction
18	Rio Del Mar Storm System Debris Removal	18,000	Rain For Rent
19	Bridge Replacement Glenwood Drive PM 2.91	850,000	Joseph J. Albanese, Inc.
20	Retaining Wall Repair Glenwood Drive PM 2.60	400,000	Graniterock
21	Bear Creek Road PM 2.85 Roadway Stabilization	200,000	Drill Tech & Shoring, Inc.
22	Quarry Emergency Materials	200,000	Graniterock
23	Rio Del Mar Stormwater Repair	50,000	Anderson Pacific Engineering
24	Bear Creek Road PM 2.85 Emergency Access Road	45,000	Montieth Construction Inc.
25	Redwood Dr & Oak Dr Crib Wall Repair	375,000	Drill Tech & Shoring, Inc.
26	Sinkhole Repair Quail Hollow Road Address 800	70,000	Graniterock
27	Bean Creek 1.09 Culvert Repairs	40,000	Anderson Pacific Engineering
28 29	Gaffey Rd PM 0.08 Culvert Repairs China Grade PM 0.62 Footbridge	180,000 125,000	Anderson Pacific Engineering Montieth Construction Inc.



# Redwood Road PM 0.4



# Redwood Road PM 0.4



## Glenwood Drive PM 2.60



### Bear Creek Road PM 2.85



## Bear Creek Road PM 2.85



## China Grade 0.62



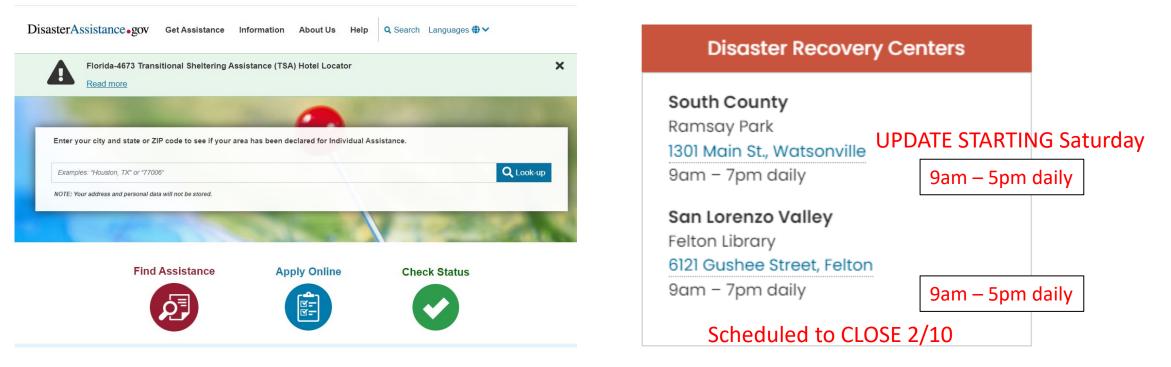
### Lompico Road PM 2.35

### CALTRANS Update - Highway 9





### FEMA & SBA Resources



- Private Road damage FEMA / SBA opportunities. (We recommend pursuing both)
  - Private road damage providing the only access to a home or homes may be eligible for disaster assistance through FEMA and/or the SBA.

### **County Service Areas**

• What is a County Service Area

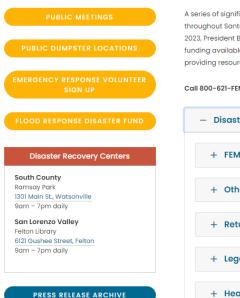
**VOR3** 

- What are the Benefits of a County Service Area
  - CSAs can be formed when 51% of a defined community agree to them.
  - CSA members decide on the benefit assessment and it is placed on parcel owners tax bills
  - CSAs are eligible for FEMA repair cost shares as it is considered a public special district.
- What are the drawbacks of a County Service Area
  - CSAs must follow County/Public contract procurement processes
  - All vendors/contractors must be registered with the County and must carry the required minimum insurance coverages.
  - The County has an administrative surcharge fee on managing contracts
  - CSA Roads must not be gated remaining open as "public access" is a requirement.
  - The formation of a CSA requires an Engineers Report and administrative processes including an election and memos to the Board of Supervisors. The cost of this process is estimated to be between \$6,000 and \$10,000.



#### County Website - Resources

#### **December and January Atmospheric Rivers**



A series of significant atmospheric river storms beginning December 30, 2022 caused widespread damage throughout Santa Cruz County, including damages to homes, businesses and public infrastructure. On January 14, 2023, President Biden approved a federal disaster declaration for California, including Santa Cruz County, making funding available to affected individuals and families, nonprofits and local governments. This page is dedicated to providing resources for our community's ongoing recovery.

#### Call 800-621-FEMA to start a recovery claim or 211 for questions about recovery resources.

- Disaster Recovery Resources
- + FEMA & Small Business Administration Assistance
- + Other County, State, & Federal Resources
- + Returning Home & Debris Removal
- + Legal, Insurance Claims & Loan Resources

+ Health & Safety Information

🕒 G Select Language | 🔻

### Questions